

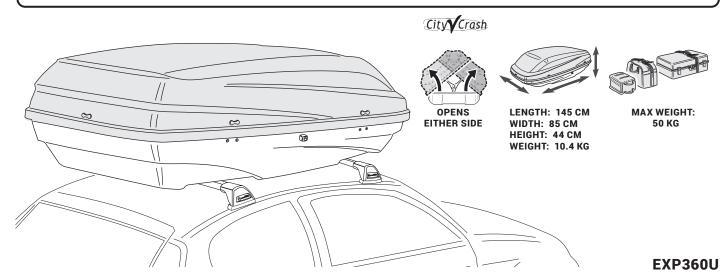
Roof Box 360 L

First Time Installation

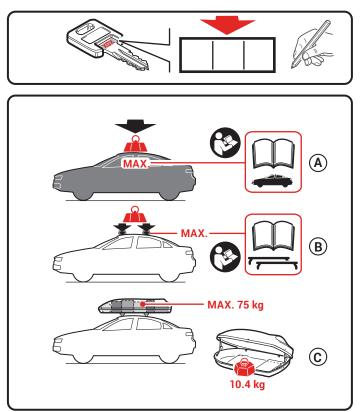
- Please read instructions carefully before installation.
- · Check the contents of kit. Contact your Prorack dealer if any parts appear to be missing or damaged.
- · Clean your roof racks prior to fitting the roof box.

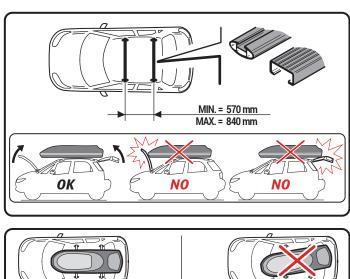
Important Warning

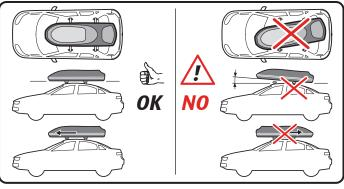
- It is critical that all Prorack racks and accessories be properly and securely attached to your vehicle. Improper attachment could result in an automobile accident, and could cause serious bodily injury or death to you or to others.
- You are responsible for securing the racks and accessories to your car, checking the attachments prior to use, and periodically inspecting the products for adjustment, wear, and damage.
- If you do not understand all of the instructions and cautions, or if you have no mechanical experience and are not thoroughly familiar with the installation procedures, you should have the product installed by a professional installer such as a roof rack specialist.

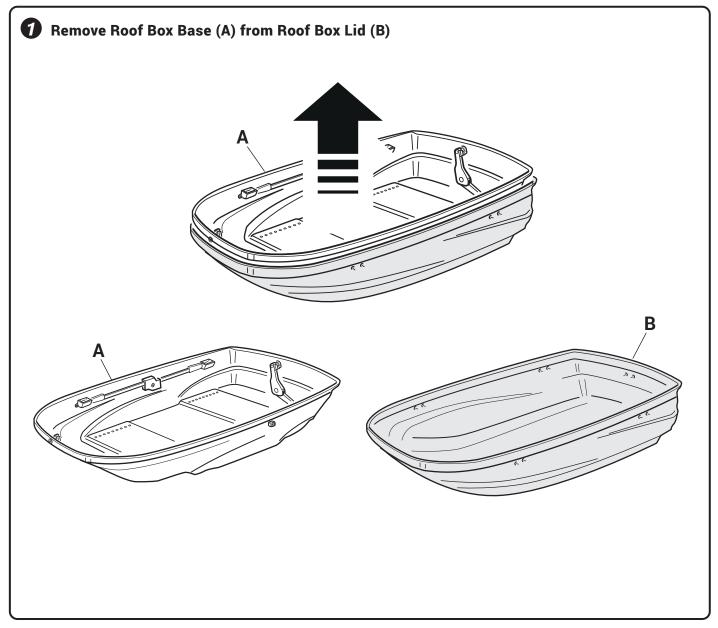


EXP360U-Rev4.0 Page 1 of 6

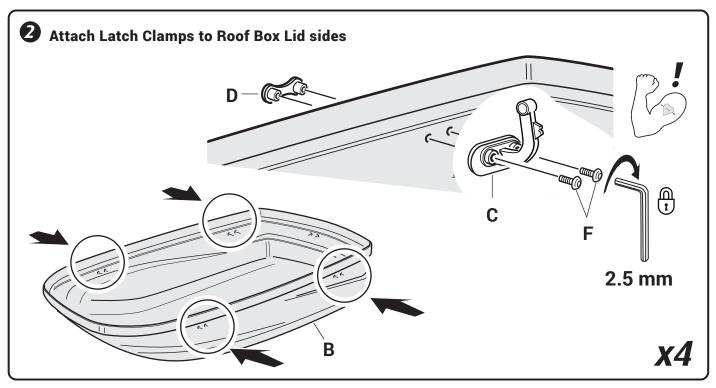


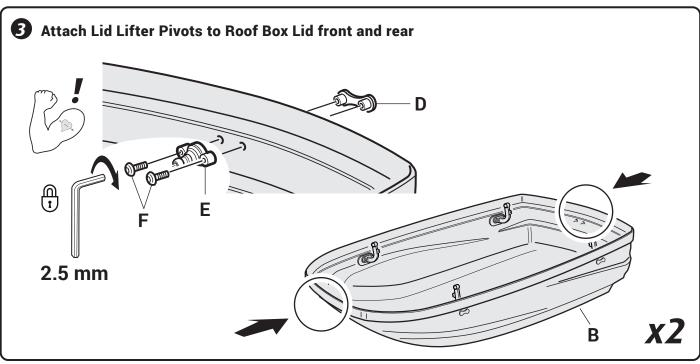


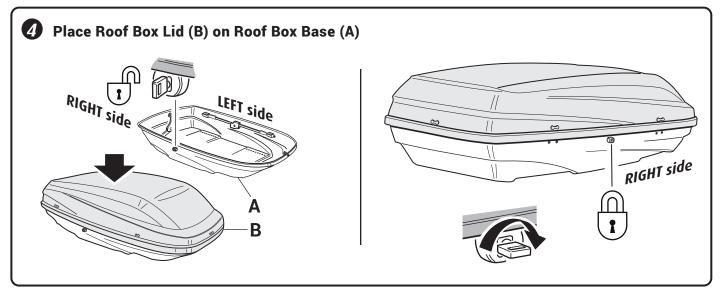


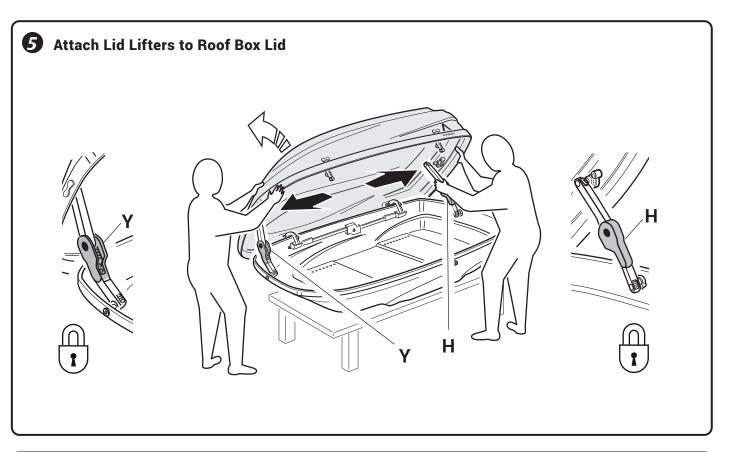


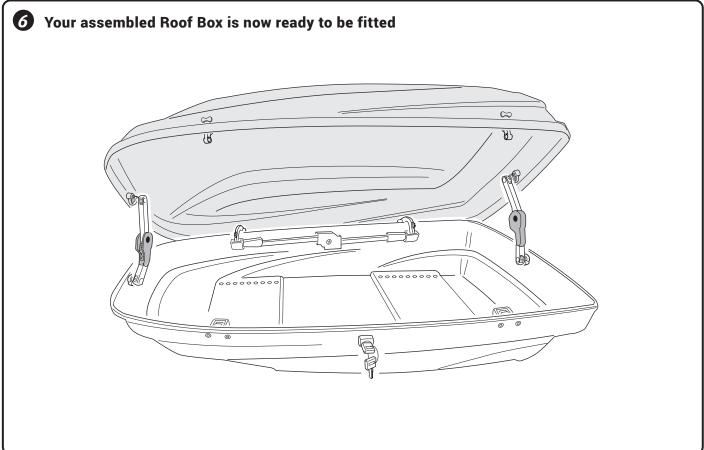
EXP360U-Rev4.0 Page 2 of 6





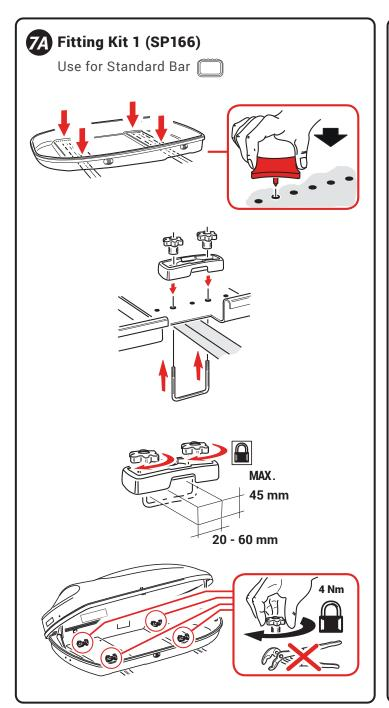


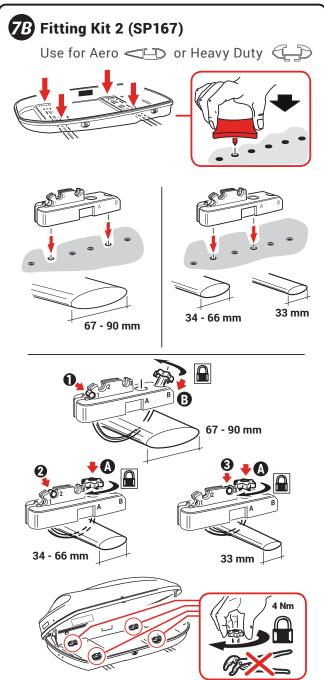


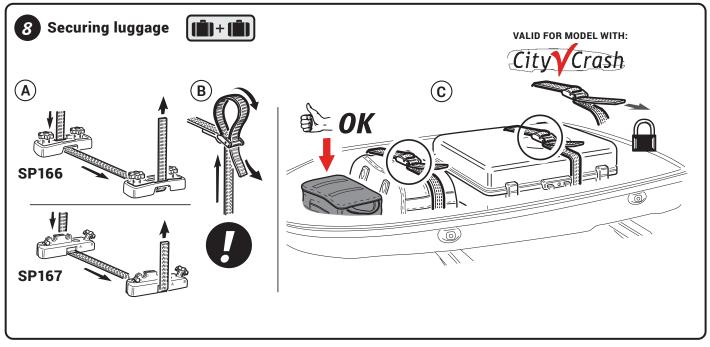


Continue on Step 7 to install Prorack 360 L Roof Box to your Roof Racks

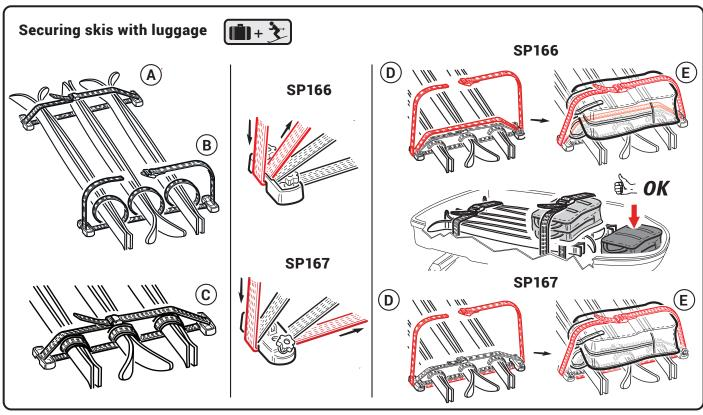
EXP360U-Rev4.0 Page 4 of 6

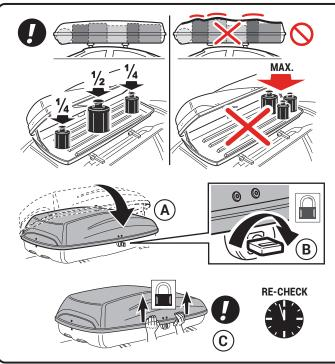


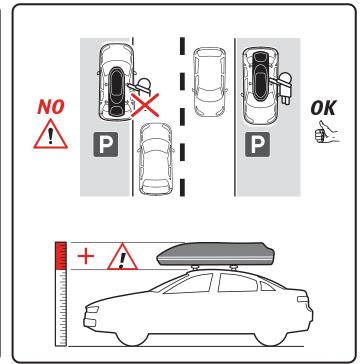




EXP360U-Rev4.0 Page 5 of 6







Care and Maintenance

Roof Box Care:

- Use a clean soft cloth. Wash with mild soap and water. Polish with automotive type wax and UV protectant to prevent colour fade.
- Periodically check the knobs inside the roof box and tighten if necessary. Attachment hardware can loosen over time.
 Check and tighten if necessary, before each use.
- Be sure all hardware is secured according to instructions.
 Failure to perform safety checks before driving away can result in property damage, personal injury.

Lock Maintenance:

 Spray a small amount of lubricant into lock mechanism once a month.

Caution

If Your Vehicle Has A Rear Hatch:

• On some vehicles, hatch interference is unavoidable.

Use caution when opening your hatch.

Automatic Car Washes:

Do not enter car wash with roof box installed on vehicle.

Prorack

17 Hinkler Court, Brendale QLD 4500, Australia

Freephone AU: 1800 143 548

AU: 1800 143 548 NZ: 0800 4776 722 www.prorack.com.au www.prorack.co.nz